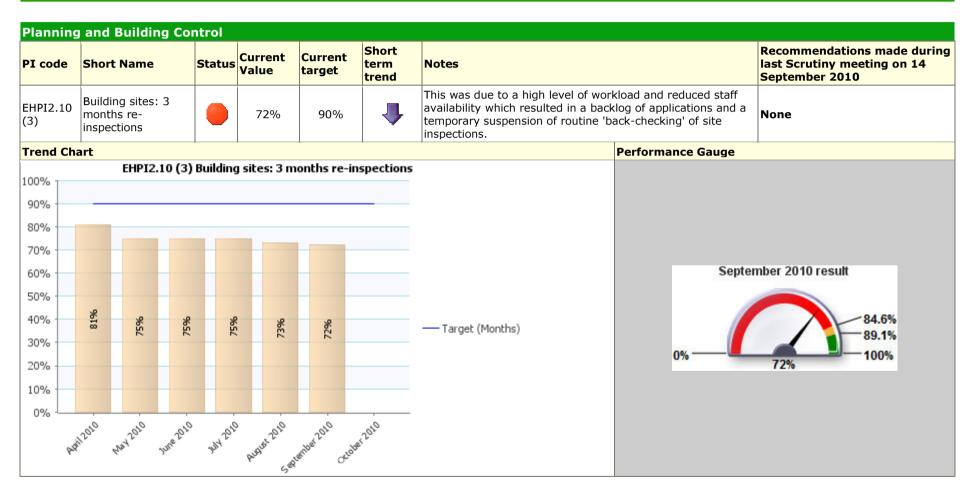
# **Environment Scrutiny Corporate Healthcheck August - September 2010/11**



	PI Status		Long Term Trends	Short Term Trends			
-	Alert	•	Improving	•	Improving		
	Warning	-	No Change	_	No Change		
<b>Ø</b>	ОК	-	Getting Worse	4	Getting Worse		
2	Unknown						
-	Data Only						

### Traffic Light Red Description Caring about what's built (and) where



## Traffic Light Red Description Fit for purpose, services fit for you

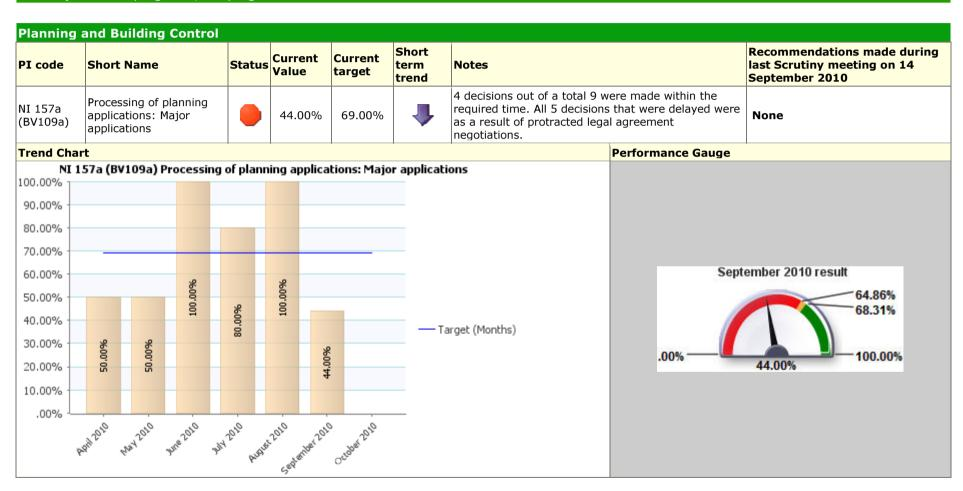
PI code	Short Name	Status	Current Value	Current target	Short term trend	Notes	Recommendations made during last Scrutiny meeting on 14 September 2010
EHPI7.0	Percentage of pre NTO challenges responded to within 10 working days.		15.00%	75.00%	•	The combination of high PCN issuance and availability of staffing has resulted in a continued trend of reduced performance with 15% of challenges responded to within 10 working days remedial action in hand.	None
Trend (						Performance Gauge	
EHP .00.00%	17.0 Percentage of pre NTO	challen	ges respon	ided to wit	hin 10 wo	rking days.	
90.00% 80.00% 70.00% 60.00% 50.00% 40.00% 20.00% 10.00%	31.00%	- 20.00%	- 19.00%	- 15.00%		— Target (Months)	70.50% 74.25% 15.00%

Parkin	g Services							
PI code	Short Name	Status	Current Value	Current target	Short term trend	Notes		Recommendations made during last Scrutiny meeting on 14 September 2010
EHPI6.9	Turnaround of NTO Representations		33 days	28 days	1	The combination of high PCN availability of staffing has inc from 24 to 33 calendar days.	creased the turnaround	None
Trend C	Chart						Performance Gauge	
50 days	EHP16.9 To	ırnarou	nd of NTO R	epresentati	ons			
45 days								
40 days								
35 days								
30 days					_		Se	ptember 2010 result
25 days								28 days
20 days				55	_	Target (Months)		30 days
15 days	10	10	s,	33 days		raiget (Montris)		
10 days	21 days 21 days days	21 days	24 days	111			0 days	33 days 50 days
5 days	21 da 21 da 15 days	21	1,1					
0 days								
o days	Baylang Was John Weston	744 2010	August 2010	per 2010 ocober 25	10			

arkin	g Services							
ode	Short Name	Status	Current Value	Current target	Short term trend	Notes		Recommendations made during last Scrutiny meeting on 14 September 2010
HPI6.8	Turnaround of Pre NTO PCN challenges (10 working days)	•	34 days	14 days	1	The combination of high PC availability of staffing has in turnaround from 24 to 34 c	ncreased the	None
rend C	Chart						Performance Gauge	
	EHPI6.8 Turnaround of Pr	e NTO P	CN challeng	jes (10 worl	king days)			
0 days								
5 days								
days								
days								
) days							Sei	otember 2010 result
,							15 days	
5 days							14 days	
0 days			λυ Δ.    	g À p	— Tar	get (Months)		
5 days	2	~						50.1
days	22 days 18 days 6 days	22 day	24 day				0 days	34 days 50 days
5 days	22 da 18 days	.7						
0 days	0. 0, 0,	, o	0,	0, 0				
	Aprilatio Maragaio Massago Mar	201	50, 20,	201				
	br. byo. In. In	Prida	and the months	Orago.				

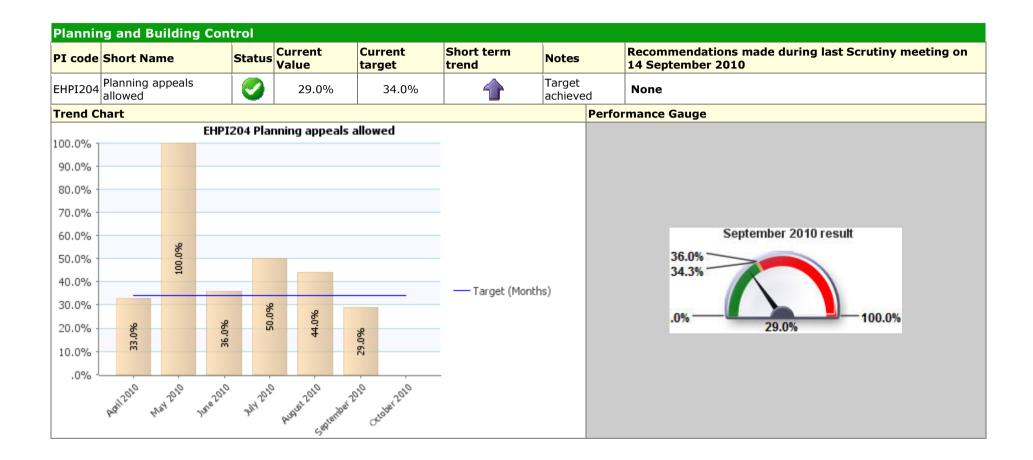
Parkin	g Se	ervice	es								
PI code	Sho	ort Na	me		Status	Current Value	Current target	Short term trend	Notes		Recommendations made during last Scrutiny meeting on 14 September 2010
EHPI7.1	repr	resenta	e of NTO ations re calendar	plied to		24.00%	90.00%	1	The combination of high PCN iss staffing has resulted in a continu performance from 79% to 24% responded to within 28 Calendar hand.	None	
Trend C	Chart	t								Performance Gauge	
EHF 100.00%		l Perce	entage o	f NTO rej	oresenta	tions repli	ed to withi	n 28 cale	endar days		
90.00%	·										
80.00%	-										
70.00%	, —										
60.00%	, 📙									Septem	ber 2010 result
50.00%			*	ی	*						
40.00%		.0	91.00%	87.00%	%00.06	8					84.60%
		%00'69	6	87	5	%00.62		-	Target (Months)		89.10%
30.00%	· 📉	69								.00%	100.00%
20.00%	+						8			.00%	24.00%
10.00%							24,00%				
.00%	, Ш										
	PS	10 miles	MAY 2010	Partie 5010	MA SOTO BIE	sel 2010 September	Toto ottober Toto				

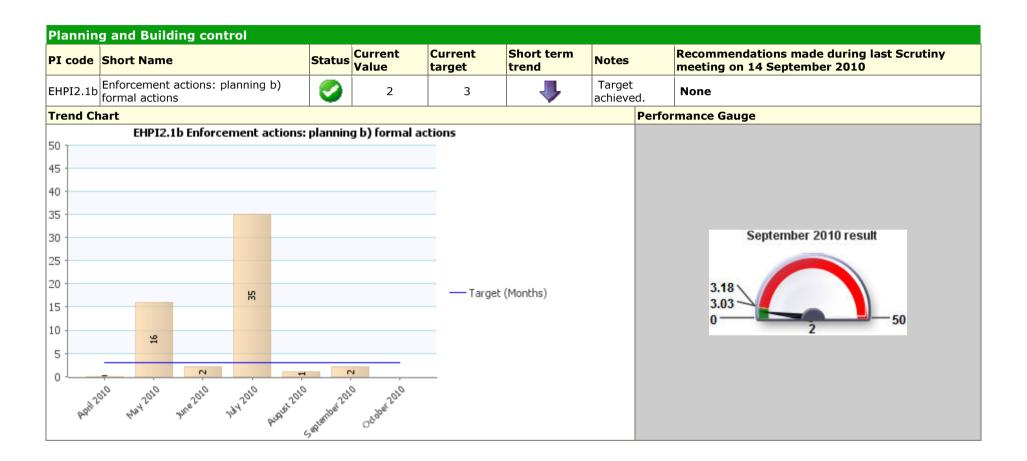
### Traffic Light Red Description Shaping now, shaping the future

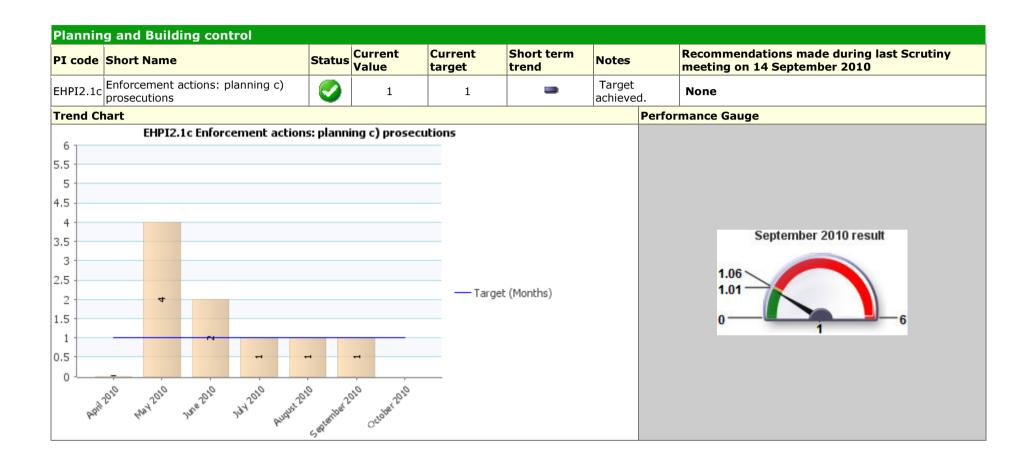


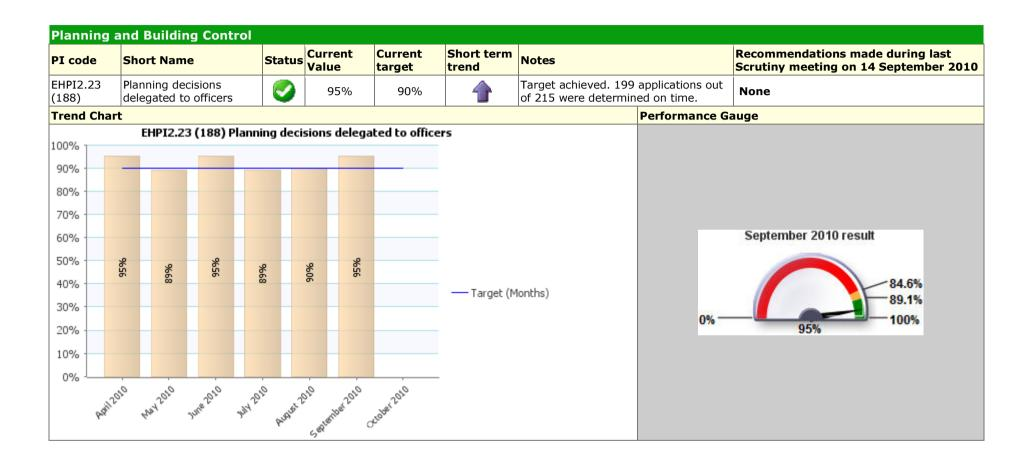
### Traffic Light Green Description Caring about what's built (and) where

PI code	Short Name	Status	Current Value	Current target	Short term trend	Notes		Recommendations made during last Scrutiny meeting on 14 September 2010		
EHPI2.2 (45)	Waste: missed collections per 100,000 collections of household waste	<b>②</b>	46.12	50	1	Performance back on targ		None		
Trend Cl	hart						Performa	ince Gauge		
300 275 250 225 200 175 150 125 100 75 50 25 0	22 (45) Waste: missed collections per 100,0	- 46.12		<b>—</b> Target (Mo				September 2010 result  53 50.5 0 46.12		

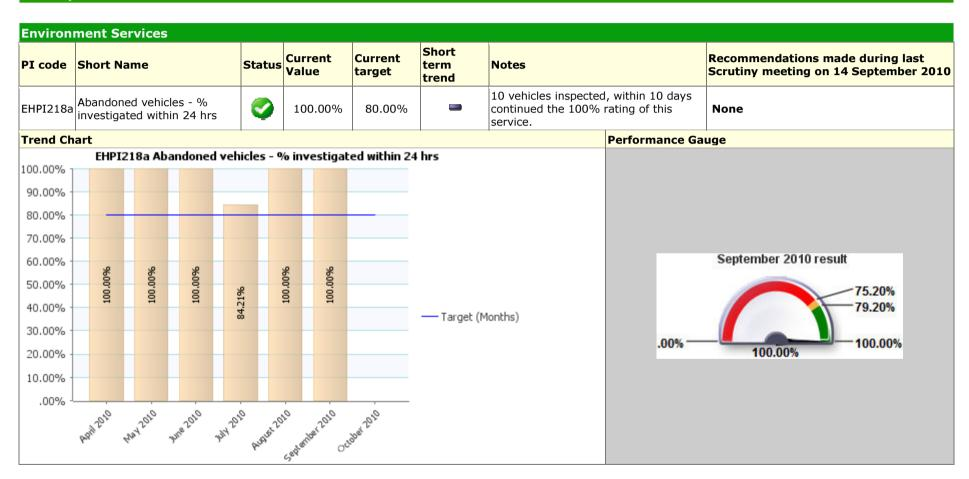






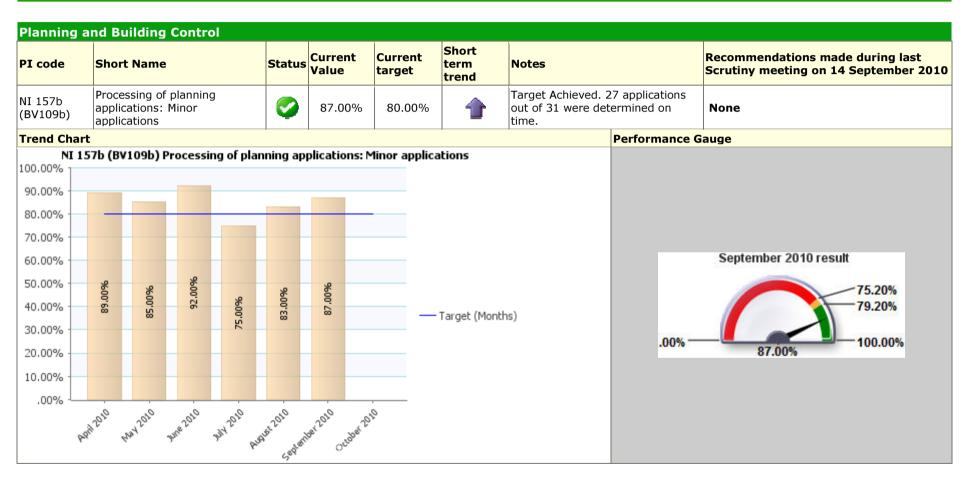


### Traffic Light Green Description Pride in East Herts



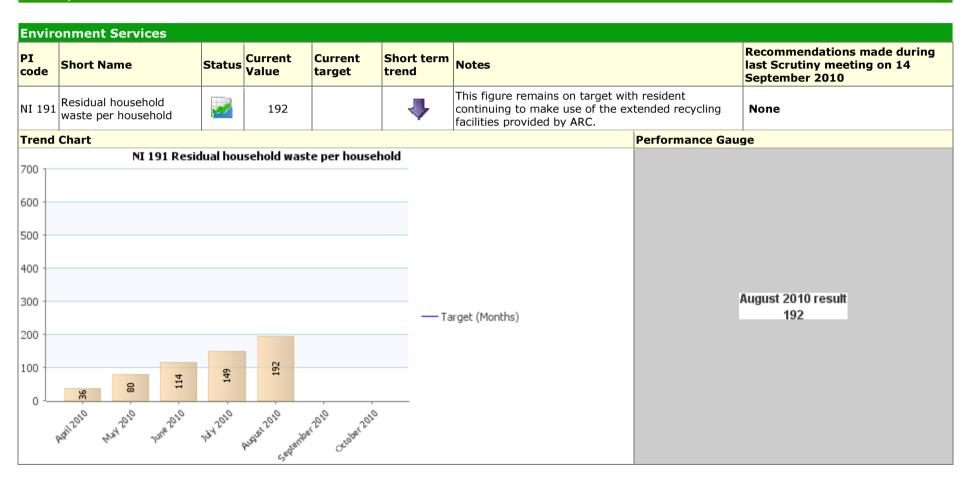
PI code	Sł	Short Name				Status	Current Value	Curre	torm		Notes		Recommendations made during last Scrutiny meeting on 14 September 2010
EHPI218b	Abandoned Vehicles - % removed within 24 hours of required time						100.00%	<sub>6</sub> 95.	00%	-	No vehicles remove retaining the 100°		None
Trend Ch	art	t				•					•	Performance G	iauge
	I21	8b Ab	andone	d Vehicle	es - % rer	noved w	ithin 24 ho	ours of re	equire	d time			
100.00%													
90.00%													
80.00%													
70.00%													
60.00%													September 2010 result
50.00%		100.00%	100.00%	100.00%	100.009%	100.00%	100.00%						
40.00%		ë.	Ö.	91	91	91	100						
									—т	arget (Months	)		89.30% 94.05%
30.00%												.00% —	100.00%
20.00% -													100.00%
10.00%													
.00%													
	PS	1200	444 <sup>2010</sup>	Pring 5010	MY 2010 AU	ust 2010	er 2010 Oudber 7	or <sub>o</sub>					

### Traffic Light Green Description Shaping now, shaping the future



Planning	and I	Building	Contro	ol				Chart				
PI code	Sho	ort Name			Status	Current Value	Current target	Short term trend	Notes		Recommendations made during last Scrutiny meeting on 14 September 2010	
NI 157c (BV109c)	арр	Processing of planning applications: Other applications				94.00%	92.00%	-	Target achieved. 1 out of 175 were de time.		None	
Trend Cha	art									Performance G	auge	
	157c (	BV109c) F	rocessii	ng of plai	nning ap	plications:	Other applic	ations				
100.00%												
90.00%												
80.00%												
70.00%												
											September 2010 result	
60.00%	يو		يو		.0	.0					September 2010 result	
50.00%	92.00%	%	92.00%	93.00%	94.00%	94,00%						
40.00%	.6	87.00%	.6	93	2,	4		– Target (Mont	he)		86.48%	
30.00%								ranger (Mont	115)		91.08%	
20.00%										.00% —	94.00%	
10.00%												
.00% -												
	POLUT 5010	KNAY 2010	Mule 5010	Phy 2010	Augr 2010	iber 2010 October 7	10					

### Traffic Light Data Only Description Pride in East Herts



Enviro	onme	ent Se	rvices	;									
PI code	Shor	t Nam	e				Status	Current Value	Current target	Short term trend	Notes		Recommendations made during last Scrutiny meeting on 14 September 2010
NI 192	Perce reuse	entage e, recyc	of hous cling an	ehold wa d compo	ste sent sting	for	27	51.39%		1	A slight decrease or month, however stitarget.		None
Trend	Chart	t										Performanc	e Gauge
NI 1		ercent	age of	househo	ld waste	sent fo	r reuse	e, recycling a	and compost	ing			
90.00%	6												
80.00%	6												
70.00%	6												
60.00%	6												
50.00%	6												August 2010 result
40.00%	6								— Target	(Months)			51.39%
30.00%		52,49%	51,63%	52,93%	52.70%	51.39%							
20.00%			51	- 12		51							
10.00%													
.00%	6 <del>-</del>	,o	, o	0,	o.	, o	0,	.0	_				
	PZ	W501	WAY 5012	File Sola	PHY 2010 PHE	Wat John	Wilder 2010	Ottoblet 2012					